The Effect of Hospitalization Duration on Antimicrobial Resistance in Bloodstream Infections

Niccolò Buetti^{1, 2}, Jonas Marschall¹, Jean-François Timsit², Andrew Atkinson¹, Andreas Kronenberg³, Rami Sommerstein¹ and the Swiss Centre for Antibiotic Resistance (ANRESIS)

¹ Department of Infectious Diseases, Bern University Hospital, Switzerland.

² UMR 1137 – IAME Team 5 – DeSCID: Decision Sciences in Infectious Diseases, control and care Inserm/University Paris Diderot, Sorbonne Paris Cité, Paris, France.

³ Institute for Infectious Diseases, University of Bern, Bern, Switzerland.

BACKGROUND:

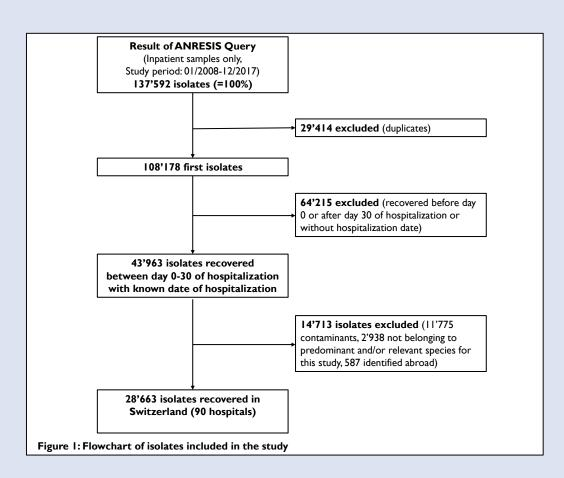
Hospital-acquired bloodstream infection (BSI) is a common and important healthcare-associated infection. Decreasing antibiotic susceptibility with increasing length of hospital stay has been shown for the colonization or infection of selected organ systems (1,2). Only few investigators with modest numbers of isolates have scrutinized this question for BSI (3). We suspected a systematic relationship between duration of hospitalization and increasing antimicrobial resistance. Our goal was to determine the effect of hospitalization duration on antibiotic resistance rates in BSI.

METHODS I:

We performed a nationwide surveillance analysis of BSI pathogens recorded in the Swiss Centre for Antibiotic Resistance (ANRESIS) database. Only isolates from hospitals sending information on hospital length of stay at sampling were considered.

METHODS II:

We restricted the dataset to pathogens that occurred ≥50 times overall and in the first 30 days of hospitalization. Only the first isolate of a species per patient was eligible for the study (**Figure 1**). We applied generalized linear/additive and Poisson regression models to characterize these effects.



	Community -acquired	Early hospital- acquired	Late hospital- acquired	p-value
Episodes , n	14856	4508	9299	
Sex, male n (%)	8348 (56.2)	2825 (62.7)	5994 (64.5)	<0.001
Age, >59y n (%)	10751 (72.4)	3215 (71.3)	6576 (70.7)	0.018
Hospital type, university hospital n (%)	2345 (15.8)	1183 (26.2)	3268 (35.1)	<0.001
Department, non-ICU n (%)	13132 (88.4)	3727 (82.7)	7702 (82.8)	<0.001

Table: Baseline epidemiological characteristics associated with the isolates included, Stratified by acquisition.

Notes. Community acquired: 0-2 days after hospital admission. Early hospital-acquired: 2-5 days after the hospitalization. Late hospital-acquired: >5day after the hospitalization. ICU: Intensive Care Unit. y: years old.

References:

1.Sommerstein R et al. Characterizing non-linear effects of hospitalisation duration on antimicrobial resistance in respiratory isolates: an analysis of a prospective nationwide surveillance system. Clinical Microbiology and Infection. 2018.

2. Kuster SP *et al.* Stratification of cumulative antibiograms in hospitals for hospital unit, specimen type, isolate sequence and duration of hospital stay. The Journal of Antimicrobial Chemotherapy. 2008.

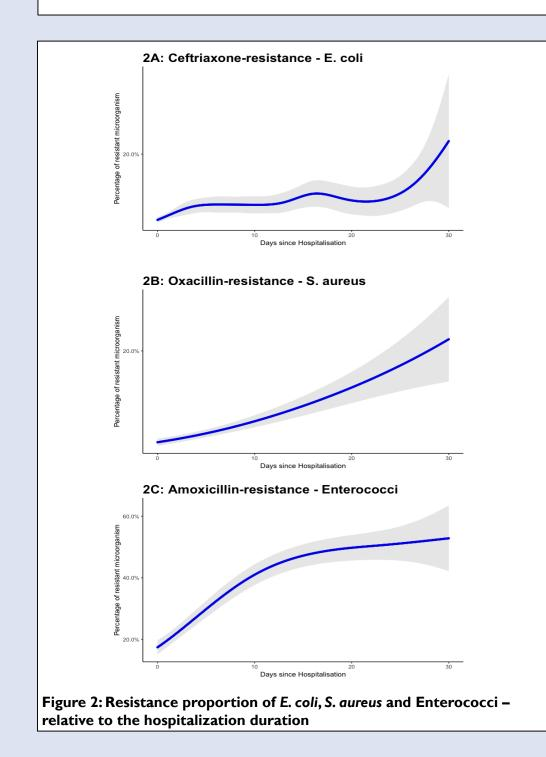
3. Leibovici L et al. Bacteraemia caused by hospital-type micro-organisms during hospital stay. The Journal of Hospital Infection. 2000. Copyright © 2019 Niccolò Buetti niccolo.buetti@gmail.com

RESULTS I:

A total of 28'663 BSIs identified in 90 hospitals were analyzed from January 2008 to December 2017. Sixty percent (17'167) of BSIs occurred in male and 76% (21'973) were observed in community hospitals.

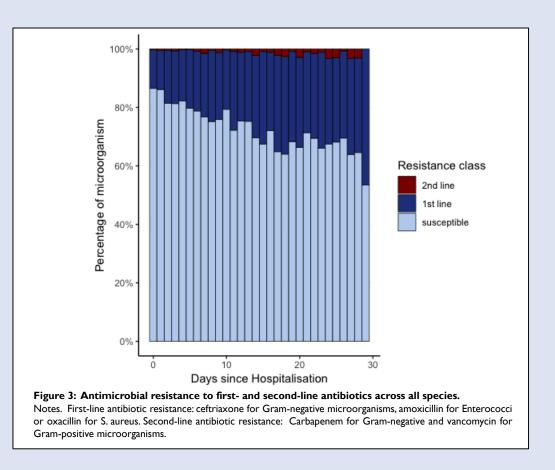
Forty-eight percent were hospital-acquired (13'807), of which 32% (9'299) were late hospital-acquired (*i.e.*, BSI >5 days after hospitalization [**Table**]).

The most common etiologies were *Escherichia coli* (32.9%, 9'431), *Staphylococcus aureus* (16.4%, 4'696), Enterococci (9.8%, 2'804) and *Klebsiella* spp (9.4%, 2'682).



<u>RESULTS II:</u>

Our models suggested that resistance patterns in function of hospitalization duration were pathogen-specific (**Figure 2**): for example Ceftriaxone resistance among *E. coli* remained stable for the first 15 days of hospitalization (Figure 2A). Antimicrobial resistance to first-line antibiotics (*e.g.*, ceftriaxone for Gram-negative microorganisms, amoxicillin for Enterococci or oxacillin for *S. aureus*) was 13.4% at day zero and then increased daily at an adjusted relative rate of 4.2% (95% CI 3.8-4.5%, p<0.001, **Figure 3**).



CONCLUSIONS:

The duration of hospitalization appears to be associated with increasing antimicrobial resistance in BSI. We demonstrated that hospitalization duration exerted species/ antibiotic specific effects that are essential for clinicians to know. The partially non-linear relationship suggests complex pathogenspecific adaption mechanisms that occur during hospitalization.

INSELSPITAL

HÔPITAL UNIVERSITAIRE DE BERNE

LINIVERSITÄTSSPITAL BERN

 $u^{{}^{\scriptscriptstyle \mathsf{D}}}$

